

**APRIL 2018** 

# **AUDIO TODAY 2018**

**HOW AMERICA LISTENS** 



BRAD KELLY, MANAGING DIRECTOR NIFI SEN ALIDIO

# WELCOME

Technology trends are a bit like fashion trends. They come and go – oftentimes long forgotten after the craze ends (remember tie dye?). But there's one notable exception to the technology/fashion trend rule in the media world – broadcast radio. AM/FM radio is the blue blazer of the media universe. Who would have believed 100 years after its debut AM/FM radio would continue to top the charts as the medium that reaches more consumers each week than any other.

Audio plays a central role in the daily lives of hundreds of millions of consumers. Broadcast radio specifically continues to profoundly enrich the lives of listeners and create value for advertisers. Each week, more Americans tune into AM/FM radio (93%) than watch television, or use smartphones, tablets or computers. At the same time, digital streaming offers consumers even more ways to listen across many of those same devices.



# 270 MILLION AMERICANS 6+ LISTEN TO RADIO EACH WEEK\*

By all accounts audio-based media is in the midst of a new age. In today's harried, time-starved world, compelling audio content and expanding delivery options are helping drive consumer usage. Audio-based news and entertainment lend themselves well to the multi-tasking reality of modern day life. At work, in the car, at the office, on the way to the store, audio is the preferred companion to Americans on the move in 2018.

Let's talk specifics: According to Nielsen's ratings data comparing adults 18+, AM/FM radio continues to reach more people each week than any other medium in the U.S. at 228.5 million consumers, compared with 216.5 million for TV (live, DVR and time-shifted), 203.8 million for app/web on a smartphone, and 127.6 million for video on a smartphone. Looking at the audio landscape, broadcast radio's weekly reach of 228.5 million also outpaces the 68.5 million for streaming audio, 35.7 million using satellite radio and 21.9 million consuming podcasts.

Radio plays a special role in our culture. Its audiences are as varied and diverse as our national makeup. All generations, demographics and ethnicities are tuning in. That fact has not gone unnoticed by the big national brands. Billion dollar advertisers are re-discovering the power of radio and how it can augment, supplement and amplify their media mix. New ad dollars are flowing to the medium, and major national brand names that have been absent from commercial radio for decades can once again

<sup>\*</sup>See Sourcing & Methodologies page for details about national 6+ audience estimates.


be heard on the air – further evidence that we are entering into an age of "reawakening" about what radio has to offer both the general consumer public, and the ad community.

Welcome to the 2018 Audio Today Report, Nielsen's snapshot of the listening landscape. We hope this report will provide you with some new and unique insights into when, where, and how people listen – both on the radio and across various platforms and devices. And who knows, we may even dispel a few myths along the way about how some of the more "fashionable" media stack up against your old reliable companion, AM/FM radio.

Enjoy.

JAAD BRAD

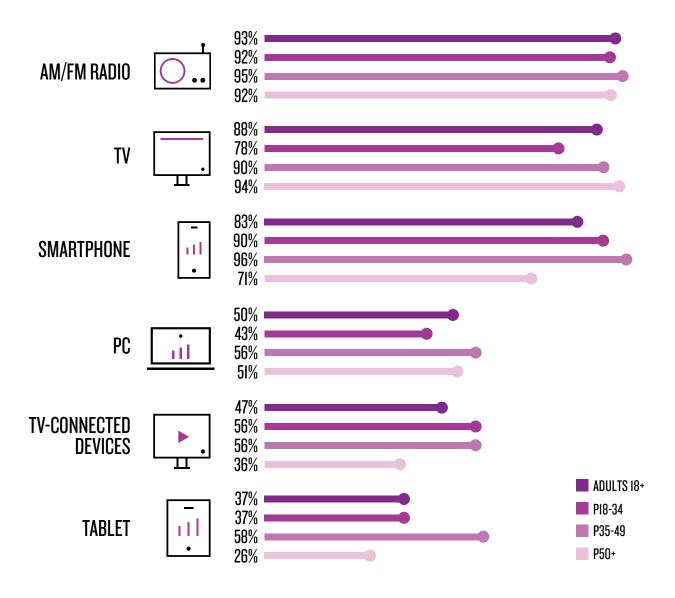
PS: Be sure to check out Nielsen Audio's podcast "A Guided Tour of Radio", now available on Soundcloud, for editorial comment and additional insights into radio and audio today.



# **COMPARING WEEKLY REACH**

RADIO CONTINUES TO REACH MORE AMERICANS EACH WEEK THAN ANY OTHER PLATFORM.

# WEEKLY U.S. REACH (PERCENT OF POPULATION)



Source: Nielsen Comparable Metrics Report Q2 2017. Adults = P18+

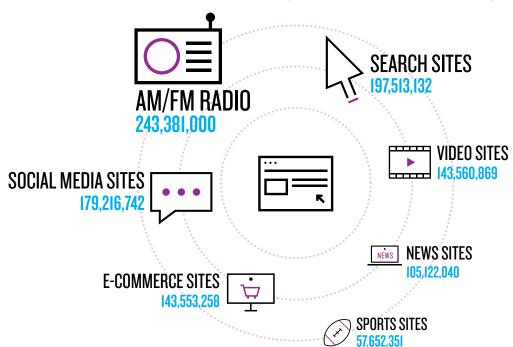
TV = Live + DVR/Timeshifted TV

TV Connected Devices = DVD, Game console, Multimedia Device, VCR

# COMPARING MONTHLY REACH

Monthly metrics are commonplace in assessing the digital media world, and Nielsen's Total Audience Report series allows us to compare radio to different types of websites on level ground. This chart details the monthly reach of AM/FM radio and different types of websites grouped by function, courtesy of Nielsen Scarborough.

## MONTHLY U.S. REACH (NUMBER OF USERS 18+)



Search Sites include Google, Yahoo, AOL, Bing and others

Social Media Sites include Facebook, Snapchat, Instagram, Twitter and others

E-Commerce Sites include Amazon, eBay, Craigslist and others

Video Sites include YouTube, Netflix and others

News Sites include CNN, FOXNews, NBCNews and others

Sports Sites include ESPN, MLB, NFL, PGA Tour, UFC and others

## MONTHLY USERS BY MEDIUM

	○≣ AM/FM Radio	LIVE+DVR TV	APP+WEB ON A Smartphone	INTERNET ON A COMPUTER	MULTIMEDIA Device	CONSOLE
ADULTS 18+	242,771,927	229,960,000	207,659,000	160,095,000	97,628,000	55,610,000
P18-34	71,606,398	64,663,000	68,165,000	44,211,000	34,216,000	28,142,000
P35-49	59,575,224	57,523,000	59,219,000	45,093,000	29,675,000	17,973,000
P50+	112,961,348	107,775,000	80,276,000	70,791,000	33,735,000	9.495.000

Source: Nielsen RADAR 136, March 2018 (Continental US) + Nielsen National Regional Database, Fall 2017 (Alaska & Hawaii). Nielsen Total Audience Report, Q2 2017. Multimedia Device = Viewing on Apple TV, Roku, Google Chromecast, Amazon Fire TV, Smartphone, Computer/Laptop, etc. connected to television. Nielsen Scarborough USA+ Release 2 2017, Total (Jun 2016 - Nov 2017)

<sup>\*</sup>See Sourcing & Methodologies page for full list of responses in each group.



# AM/FM RADIO ACROSS GENERATIONS, ETHNICITIES & DEMOGRAPHICS

As America's top reach medium, radio is both mass appeal and also diverse when considering how many listeners tune in across different segments of our population.

## **MILLENNIALS (AGES 18-34)**



MONTHLY REACH

71,606,398

97% OF MILLENNIALS

#### **TOP 3 FORMATS (AUDIENCE SHARE)**

1	COUNTRY	 15.69
2	POP CHR	 12.9

URBAN CONTEMPORARY ...... 6.7%

## **GENERATION X (AGES 35-54)**



MONTHLY REACH

80,555,896

TOP 3 FORMATS (AUDIENCE SHARE)

1	COUNTRY	12.6%
2	NEWS/TALK	9.4%
3	A.C.	79%

## **BOOMERS (AGES 55-64)**



MONTHLY REACH

99% OF BOOMERS

#### TOP 3 FORMATS (AUDIENCE SHARE)

1	NEWS/TALK	15.0%
2	COUNTRY	12.8%
3	CLASSIC ROCK	9.1%

Source: Nielsen RADAR 136, March 2018 (Continental US) + Nielsen National Regional Database, Fall 2017 (Alaska & Hawaii). Mon-Sun Mid-Mid. Monthly Cume Audience and AQH Share. See Sourcing & Methodologies page for details about monthly radio estimates.

How-to-read: Audience share is based on the Average Quarter-Hour (AQH) share for each format on a national basis among each generation, ethnicity and demographic. It calculates the percent of total radio listening among each group to each format. Among Millennials, 15.6% of all radio use goes to the Country format, and so on.

AC stands for Adult Contemporary | CHR stands for Contemporary Hit Radio | Country = Country + New Country Adult Contemporary (AC) = Adult Contemporary + Soft Adult Contemporary

News/Talk = News/Talk/Information + Talk/Personality and includes both commercial and non-commercial stations

## **TEENS (AGES 12-17)**



MONTHLY REACH

**23,585,623** 

### TOP 3 FORMATS (AUDIENCE SHARE)

1	POP CHR	 19	.1%
2	COUNTRY	 12.	<b>7</b> %
n	UOT AC	n	<b>E</b> 0/

#### **BLACKS 12+**



**MONTHLY REACH** 

34,514,654

#### **TOP 3 FORMATS (AUDIENCE SHARE)**

1	URBAN AC29.3	%
2	URBAN CONTEMPORARY20.7	%
3	RHYTHMIC CHR 6.7	%

#### **HISPANICS 12+**



MONTHLY REACH

44,666,129

#### **TOP 3 FORMATS (AUDIENCE SHARE)**

1	MEXICAN REGIONAL	16.2%
2	SPANISH CONTEMPORARY + SPANISH HOT AC	9.6%
3	POP CHR	8.8%

#### **ADULTS 18-49**



**MONTHLY REACH** 

131,596,180

98% OF POPULATION

#### TOP 3 FORMATS (AUDIENCE SHARE)

1	COUNTRY	 14.0%
2	POP CHR	 10.7%
3	A.C.	72%

#### **WOMEN 18-49**



MONTHLY REACH

65,945,492

98% OF POPULATION

#### **TOP 3 FORMATS (AUDIENCE SHARE)**

1	COUNTRY	 15.0%
2	POP CHR	 13.4%
3	۸C	2 Q%

#### MEN 18-49



MONTHLY REACH

65,650,688

99% OF POPULATION

#### **TOP 3 FORMATS (AUDIENCE SHARE)**

1	COUNTRY	13.1%
2	NEWS/TALK	8.5%
3	POP CHR	8.3%

#### **ADULTS 25-54**



MONTHLY REACH

123,402,547

99% OF POPILIATION

#### TOP 3 FORMATS (AUDIENCE SHARE)

	COUNTRY		13.1%
2	POP CHR		8.7%
3	NFWS/TAI	K	8 3%

#### **WOMEN 25-54**



MONTHLY REACH

62,106,174

98% OF POPILIATION

#### TOP 3 FORMATS (AUDIENCE SHARE)

1	COUNTRY	 14.5%
2	POP CHR	 11.1%
9	A.C.	n c0/

#### **MEN 25-54**



MONTHLY REACH

61,296,372

#### TOP 3 FORMATS (AUDIENCE SHARE)

1	COUNTRY	11.9%
2	NEWS/TALK	10.9%
3	CLASSIC ROCK	8.7%

Source: Nielsen RADAR 136, March 2018 (Continental US) + Nielsen National Regional Database, Fall 2017 (Alaska & Hawaii). Monthly Cume Audience and AQH Share. See Sourcing & Methodologies page for details about monthly radio estimates.

How-to-read: Audience share is based on the Average Quarter-Hour (AQH) share for each format on a national basis among each generation, ethnicity and demographic. It calculates the percent of total radio listening among each group to each format. Among Teens, 19.1% of all radio use goes to the Pop CHR format, and so on.

AC stands for Adult Contemporary | CHR stands for Contemporary Hit Radio | Country = Country + New Country Adult Contemporary (AC) = Adult Contemporary + Soft Adult Contemporary

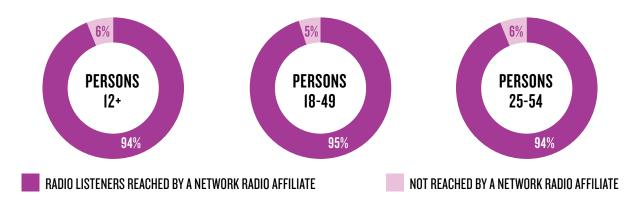
 $News/Talk = News/Talk/Information + Talk/Personality \ and \ includes \ both \ commercial \ and \ non-commercial \ stations$ 

# NETWORK RADIO REACHES A WIDE VARIETY OF AMERICANS

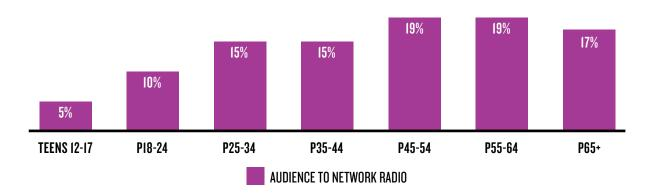
Network programming and services are radio's national currency: A large and diverse catalog of syndicated audio content which includes everything from 24-hour music channels to sports talk and political analysis, as well as some of the biggest personalities in radio.

The list of stations and affiliates that combine to represent the Network Radio audience is immense, and so is its audience.

# 94% OF RADIO LISTENERS TUNE TO A NETWORK-AFFILIATED STATION EVERY WEEK



BECAUSE THE MAJORITY OF RADIO LISTENERS ARE ALSO REACHED BY NETWORK AFFILIATES, THE NETWORK AUDIENCE CLOSELY MIRRORS THE TOTAL RADIO AUDIENCE.



Source: Nielsen Audio National Regional Database (NRD), Fall 2017, Mon-Sun 5am-12mid, Weekly Cume, Composition Percents based on NW Total US PUR, NRRC Affiliate Lists dated August/September 2017

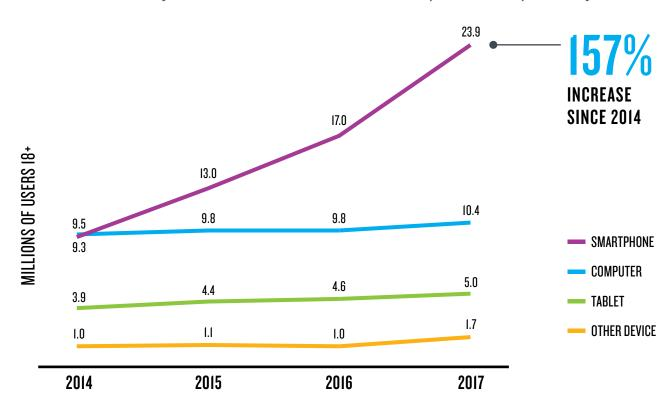


# PODCASTS, MOVING

Podcasts continue to expand the audio landscape, with more and more variety available every single month. Over 30 million of us watch, listen to or download a podcast each month, and our smartphones are driving the surge in podcast popularity, becoming the favored device for usage.

## SMARTPHONES DRIVE PODCAST USAGE

Which device have you used to watch, listen to or download a podcast in the past 30 days?

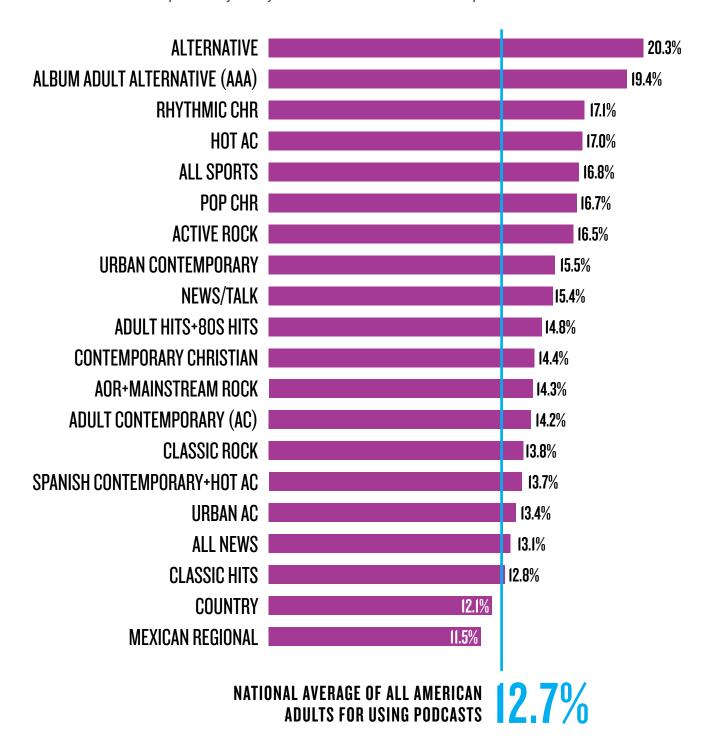


Source: Nielsen Scarborough USA+ Release 2 Total trend, 2014 through 2017



# PODCASTS APPEAL TO A WIDE VARIETY OF RADIO LISTENERS

What percent of each format's audience also listens to podcasts?



Source: Nielsen Scarborough USA+ Release 2 2017, Total (Jun 2016 - Nov 2017)

How-to-read: 20.3% of Alternative format listeners also use podcasts each month. The average among all adults (18+) for this question (monthly podcast usage) is 12.7%.

AC stands for Adult Contemporary | CHR stands for Contemporary Hit Radio | Country = Country + New Country Adult Contemporary (AC) = Adult Contemporary + Soft Adult Contemporary News/Talk = News/Talk/Information + Talk/Personality and includes both commercial and non-commercial stations

# AMERICA'S TOP FORMATS IN 2017



"Despacito" by Luis Fonsi & Daddy Yankee

Feat. Justin Bieber





# RANKED BY SHARE OF TOTAL LISTENING (%)

#### INCLUDING THE MOST HEARD SONG IN 2017 AS CAPTURED BY NIELSEN BDSRADIO

COUNTRY*  "Body Like A Back Road" by Sam Hunt	ALL SPORTS (844 Stations)
NEWS/TALK** COMBINED (Commercial and Non-commercial)	CONTEMPORARY CHRISTIAN "Even In" by Mercyme
NEWS/TALK COMMERCIAL (1670 Stations)	3.6 URBAN CONTEMPORARY "Humble" by Kendrick Lamar
ADULT CONTEMPORARY (AC)*** "Don't Wanna Know" by Maroon 5 Feat. Kendrick Lamar	RHYTHMIC CONTEMPORARY HIT RADIO (CHR) "Unforgettable" By French Montana Feat. Swae Lee
POP CONTEMPORARY HIT RADIO (CHR) "Shape Of You" by Ed Sheeran	2.5 MEXICAN REGIONAL "Adios Amor" by Christian Nodal
<b>5.9</b> CLASSIC ROCK "Sweet Emotion" by Aerosmith	ADULT HITS + 80s HITS "Don't You (Forget About Me)" by Simple Minds
5.7 CLASSIC HITS "Don't Stop Believin'" by Journey	ALTERNATIVE "Believer" by Imagine Dragons
HOT ADULT CONTEMPORARY (AC) "Shape Of You" by Ed Sheeran	ACTIVE ROCK (Format not calculated)
4.3 URBAN ADULT CONTEMPORARY (AC) "Redbone" By Childish Gambino	ALBUM ORIENTED ROCK (AOR) + MAINSTREAM ROCK "Help" by Papa Roach
NEWS/TALK NON-COMMERCIAL	SPANISH CONTEMPORARY + SPANISH HOT AC "Despacito" by Luis Fonsi & Daddy Yankee

Source: Nielsen National Regional Database, Fall 2017, M-SU MID-MID, All listeners 12+, AQH Share

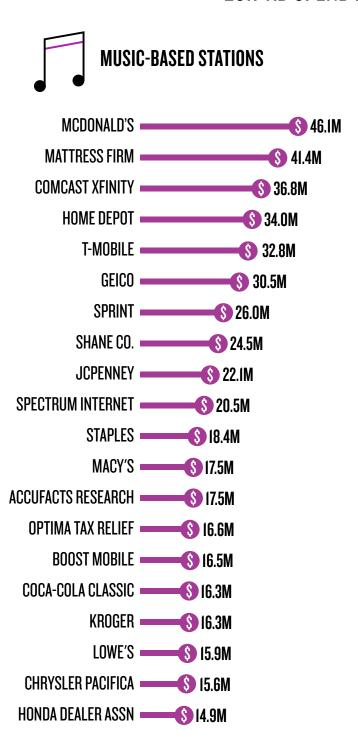
<sup>\*</sup>Country = Country + New Country

<sup>\*\*</sup>News/Talk = News/Talk/Information + Talk/Personality

<sup>\*\*\*</sup>Adult Contemporary = Adult Contemporary + Soft Adult Contemporary

# **TOP 20 ADVERTISERS**

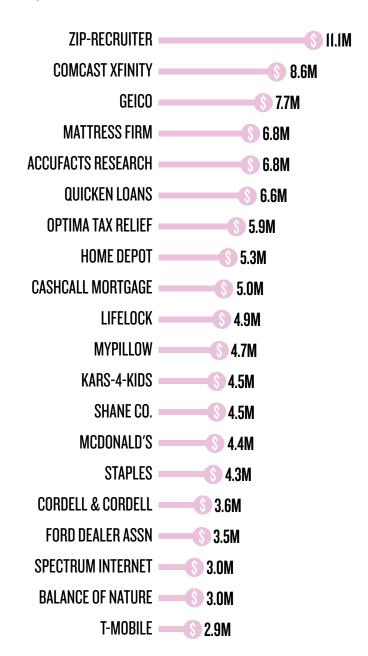
### 2017 AD SPEND IN PPM MARKETS



Source: Nielsen Ad Intel powered by Media Monitors Jan 2017 – Dec 2017, Total Spend on 946 music-based radio stations in PPM markets (Station list excludes any News, Sports or Spanish Language Formats)



#### **SPOKEN WORD RADIO**



Source: Nielsen Ad Intel powered by Media Monitors Jan 2017 - Dec 2017,
Total Spend on 162 Spoken Word radio stations in PPM markets

(Cooken word formats include All News, All Sports, News Talk Information of

(Spoken word formats include All News, All Sports, News-Talk-Information and Talk/Personality)

# SOURCING & METHODOLOGIES

## **SOURCING**

Nielsen RADAR 136, March 2018

Nielsen National Regional Database, Fall 2017

Nielsen Scarborough USA+ Release 2 2017, Total (Jun16 - Nov17)

Nielsen Ad Intel powered by Media Monitors January 2017 - December 2017 in PPM markets

Nielsen Total Audience Report Q2 2017

Nielsen Comparable Metrics Report Q2 2017

Nielsen Netview census-level measurement

Nielsen Electronic Mobile Measurement (EMM) panel (15,750+ respondents)

### **METHODOLOGIES**

On page 2, national 6+ cume was derived using an extrapolation of the difference in total radio cume by market type among teens 12-17. The Diary market 12-17 weekly cume (9.1 million) is 77% the size of the PPM market 12-17 cume (11.8 million). That same radio was used to project the Diary market 6-11 cume (8.8 million) at 77% the size of the PPM market 6-11 cume (11.4 million).

The combined national 6+ cume (270,041,150) is a combination of RADAR 136 national 12+ cume (248,302,000), NRD Fall17 Alaska + Hawaii 12+ cume (1,446,100), PPM markets Q4 2017 persons 6-11 cume (11,465,000) and Diary markets projected 6-11 cume (8,828,050). All data sourced to M-SU MID-MID.

Monthly reach comparisons on page 5 come from Scarborough USA+. The groupings include the following: Search sites = Google, Yahoo, Bing, AOL, Ask. Social media sites = Facebook, Instagram, Google+, Pinterest, Snapchat, Twitter, LinkedIn. E-commerce sites = Amazon, eBay, CraigsList, Groupon, LivingSocial. Video sites = YouTube, Netflix, Hulu. News sites = TheWeatherChannel, FOXNews, CNN, ABCNews, MSN, Huffington Post, CBSNews, NBCNews. Sports sites = ESPN, NFL or team website, MLB or team website, FOXSports, NBA or team website, NHL or team website, NASCAR, WWE, UFC, PGATOUR.

Monthly Radio Estimates: Nielsen's Measurement Science group used statistical modeling techniques to estimate the total cume audience to radio in a four week period, as compared to the total cume audience to radio in an average week. The methodology utilized PPM panel data, and essentially measured how many people who where not exposed to radio in a single week might typically be exposed to radio over a consecutive four week period. A radio cume growth factor was then determined and applied to radio listening on a national basis.

Format definitions are supplied to Nielsen by U.S. government-licensed radio stations, their internet streams and HD Radio services, regardless of their status as Nielsen clients.

Only stations licensed in the U.S. are included in Audio Today. Nielsen's Portable People Meter (PPM) technology surveys respondents in the top 48 radio metros in the U.S. as of the Spring 2017 survey.

Nielsen's Diary service surveys respondents in the remaining 212 radio metros in the U.S. as of the Spring 2017 survey.

Radio airplay as measured by Nielsen BDSradio is captured by electronic monitoring of terrestrial radio stations in 150 U.S. markets.

Data used in this report is inclusive of multicultural audiences. Hispanic consumer audiences are comprised of both English and Spanish speaking representative populations.

## **ABOUT NIELSEN**

Nielsen Holdings plc (NYSE: NLSN) is a global measurement and data analytics company that provides the most complete and trusted view available of consumers and markets worldwide. Our approach marries proprietary Nielsen data with other data sources to help clients around the world understand what's happening now, what's happening next, and how to best act on this knowledge. For more than 90 years Nielsen has provided data and analytics based on scientific rigor and innovation, continually developing new ways to answer the most important questions facing the media, advertising, retail and fast-moving consumer goods industries. An S&P 500 company, Nielsen has operations in over 100 countries, covering more than 90% of the world's population. For more information, visit www.nielsen.com.



THE SCIENCE BEHIND WHAT'S NEXT™

